FOR PROFESSIONAL CLIENTS, QUALIFIED INVESTORS, INSTITUTIONAL INVESTORS AND WHOLESALE INVESTORS ONLY. NOT TO BE REPRODUCED WITHOUT PRIOR WRITTEN APPROVAL. PLEASE REFER TO THE IMPORTANT INFORMATION AT THE BACK OF THIS DOCUMENT.



# GLOBAL MACRO RESEARCH THE NEW ERA OF GLOBAL PROTECTIONISM

A NEW ERA OF PROTECTIONISM IS EMERGING FROM CLIMATE CHANGE, GEOPOLITICAL RIVALRY AND SUPPLY CHAIN RESHORING. IT IS RESHAPING THE GLOBAL ECONOMY AND GEOPOLITICS.

SEPTEMBER 2023



# EXECUTIVE SUMMARY IT'S NOT EASY BEING GREEN

Green protectionism refers to government policies explicitly designed to do two things at once: expedite decarbonization efforts while incentivizing domestic manufacturing.

- Green protectionism is emerging from three intersecting trends: climate change, geopolitical rivalry, and the revival of industrial policy // 2
- We believe this trend will be a major factor in geopolitical dynamics going forward // 4
- Fiscal costs associated with this trend will likely lead to more debt accumulation, at a time when many countries are already grappling with debt sustainability issues // 6

# THE NEW ERA OF "GREEN" PROTECTIONISM

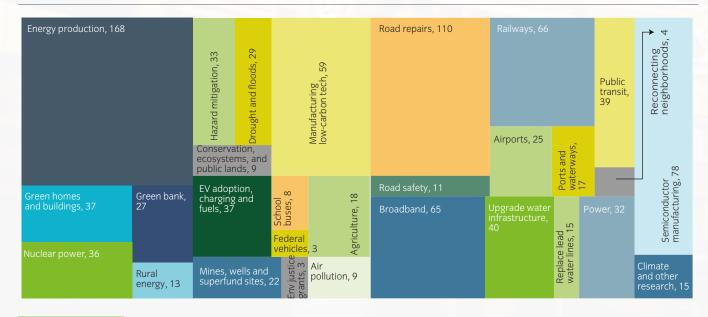
### THE US IS SPEARHEADING GREEN PROTECTIONISM

Before 2001, the US was the undisputed leader of global trade, with greater than 80% of countries globally trading more with the US than with China. However, China's accession to the WTO in 2001 was a major turning point, and by 2022, only 28% of countries traded with the US more than with China.

Although the US spearheaded globalization and free trade, the soaring US-China trade gap has become an increasingly contentious political issue, culminating in the Trump administration's trade war with China, and now the Biden administration's export controls and investment flow restrictions.

Today, the Biden administration is wrapping protectionism with climate-focused spending. To date it has passed \$1trn worth of fiscal stimulus policies, including the <u>Inflation Reduction Act</u> (IRA), the <u>CHIPS and Science Act</u> and the <u>Bipartisan Infrastructure Law</u> (Figure 1). All are designed to boost domestic investment and manufacturing and bolster national security

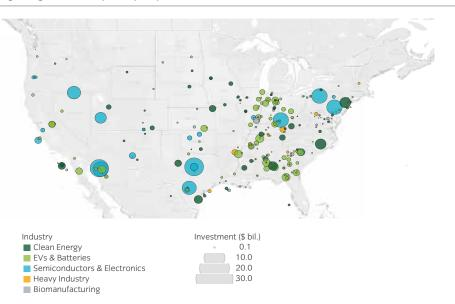
Figure 1: President Biden's trillion-dollar fiscal stimulus by sector (enacted spending in \$bn)<sup>1</sup>



<sup>1</sup> Source: "See Everything the House Wanted, and Everything It Got", The New York Times, October 20, 2022, Insight Investment.

We believe this has the potential to usher in a new CAPEX Supercycle in the US.

Figure 2: Is this the beginning of a new capex supercycle (new investments in \$bn)<sup>2</sup>



#### EUROPE IS RESPONDING WITH ITS OWN GREEN PROTECTIONISM

The passage of these bills in the US has concerned policymakers in other advanced economies, on the belief that their exports to the US could be adversely impacted and may even encourage non-American firms to jump ship to the US.

The EU's immediate response has been to modify state aid rules, allowing more national support of domestic industry. Authorities are also making continued use of the Recovery and Resilience Facility (RRF) – originally enacted in the wake of the pandemic, as a source of additional funding toward the green transition (Figure 3).

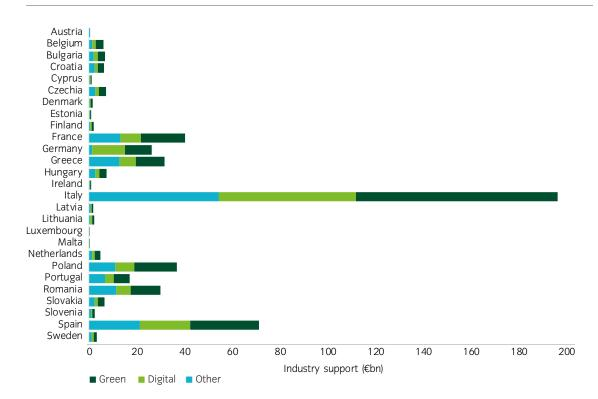


Figure 3: I will see your IRA and raise you RRF<sup>3</sup>

<sup>&</sup>lt;sup>2</sup> The White House, as of July 5, 2023.

<sup>&</sup>lt;sup>3</sup> Brugel, Insight Investment, July 2023.

Long term, the EU has also proposed the <u>Green Deal Industrial Plan</u>, a climate-focused stimulus initiative intended to support the domestic manufacturing sector. It includes the <u>Critical Raw Materials Act</u> and the <u>Net-Zero Industry Act</u>.

Other advanced economies, like the UK, are yet to respond, although business leaders are <u>encouraging politicians</u> to follow suit.

# THE RUSH FOR GREEN RESOURCES IS SHIFTING GLOBAL POWER DYNAMICS

Other than traditional bulk materials such as copper, aluminium and nickel, green technologies also require technology-specific critical materials such as lithium, cobalt, and various rare earth minerals. (Figure 4).

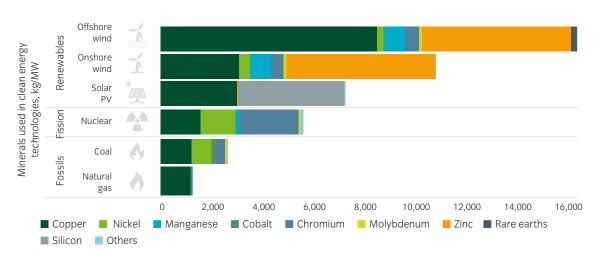


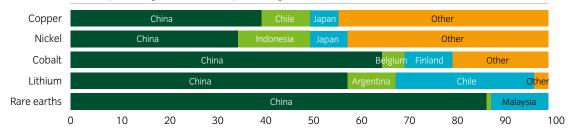
Figure 4: Demand for green energy related raw materials is shifting<sup>4</sup>

Production of many of these resources is also geographically concentrated. For example, the world's top three producers of lithium (Australia, Chile, and China) control almost 90% of global output. Meanwhile, Democratic Republic of the Congo is responsible for nearly 70% of global production of cobalt, while China accounts for 60% of global production of rare earths. China also dominates the processing of many critical minerals and the manufacturing of most clean energy technologies (Figures 5 and 6), a position it built thanks to a combination of its low-cost manufacturing base and concerted policy support over the past few decades.

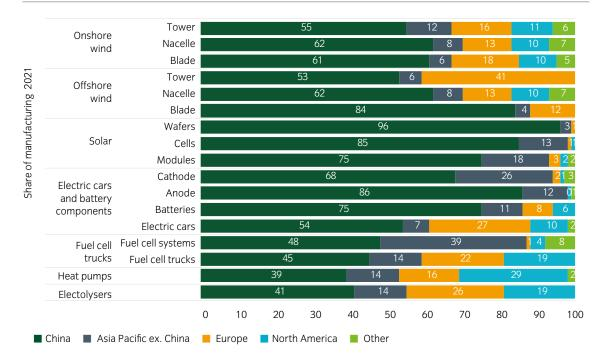
Figure 5: China dominates the supply of rare earths and the processing of most metals needed for green energy<sup>5</sup>

Share of producing countries in the extraction of selected minerals, % Copper Nickel Cobalt Lithium Rare earths China 0 10 40 50 70 80 90 20 30 60 100

#### Share of producing countries in the processing of selected minerals, %



<sup>4,5</sup> International Energy Agency, "The role of critical minerals in clean energy transitions", May 2021: <u>https://www.iea.org/reports/the-role-of-critical-minerals-in-clean-energy-transitions</u>



China is not afraid to play the cards it holds. The former Chinese leader Deng Xiaoping once famously quipped that "the Middle East has oil, China has rare earths". In 2010, China suspended rare earth exports to Japan following tensions in the East China Sea. More recently, in summer 2023, China announced that it would impose restrictions on the exports of gallium and germanium, two niche elements used in the production of semiconductors and other high-tech products. The move came as a retaliation against technology export restrictions imposed by the US and its allies against Chinese companies.

China has also been consolidating its relationships with Latin American and African nations as part of its "One Belt One Road" initiative, to access more critical minerals. Reportedly, more than half of Congo's cobalt mines are owned or controlled by Chinese companies. China has also invested heavily in building integrated supply chains from mining to processing and manufacturing.

#### China is not the only country with new-found geopolitical leverage

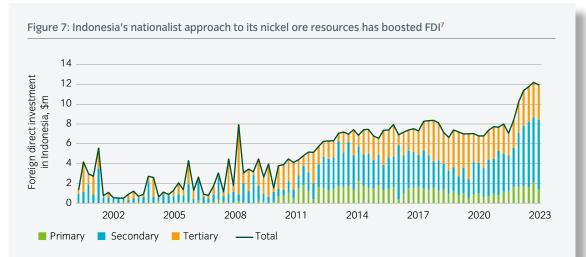
Rising demand for critical commodities has spurred the US and the European Union to build their own refining capacities, but securing raw material supplies is getting more challenging, as the number of emerging, resource-rich nations have moved to restrict exports of raw materials.

#### CASE STUDY: INDONESIA'S MONOPOLY ON NICKEL ORE SUPPLY

Nickel is an important element for the green energy transition. It is best known for its use in lithium-ion batteries, (which can contain up to 80% nickel). But nickel is also applied in geothermal energy, wind, water and concentrated solar power technologies.

The mineral-rich Indonesian islands are by far the world's largest producers of nickel. In August 2019, as the green transition was gathering steam, Indonesia announced a blanket ban on exports of the raw material, nickel ore. The government required foreign buyers to process the element locally before exporting it from January 2020. The result was a five-fold increase in foreign direct investment relating to metal processing (Figure 7).

<sup>&</sup>lt;sup>6</sup> International Energy Agency, "The role of critical minerals in clean energy transitions", May 2021: <u>https://www.iea.org/reports/the-role-of-critical-minerals-in-clean-energy-transitions</u>



The ban was nonetheless controversial. The EU launched a challenge at The World Trade Organization (WTO) given the impact on its domestic stainless-steel industries. The WTO ruled in the EU's favor stating the ban violated 1994's General Agreement on Tariffs and Trade. Indonesia is currently appealing the decision.

This could be a taste of the protectionism and geopolitical wrangling to come.

# THE PRICE OF THE GREEN "ARMS RACE" IS YET MORE DEBT

Fiscal costs associated with a "green transition" will likely lead to increased borrowing and debt accumulation in the short term, raising concerns around debt sustainability at a time when countries are already grappling with their COVID-era spending.

Massive subsidies, incentives, tax credits, and debt-financed funds will likely lead to higher public and private debt levels in the near term. Moreover, the recent surge in global inflation has pushed interest rates to decades-high levels and the prevailing expectation these days is for rates to stay "higher-for-longer". Hence, servicing debt will become meaningfully more expensive. A US <u>credit rating downgrade</u> by Fitch highlights concerns over large fiscal deficits and growing debt burdens.

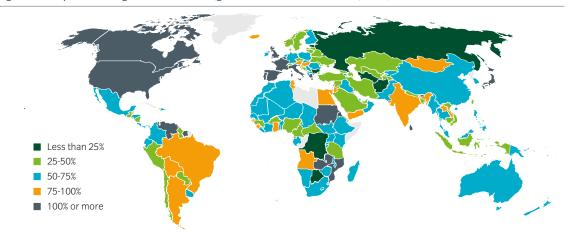


Figure 8: The price of the green "arms race" (government debt to GDP in %, 2021)<sup>8</sup>

 <sup>&</sup>lt;sup>7</sup> Macrobond, Insight Investment, July 2023.
<sup>8</sup> IMF Direction of Trade Statistics, Insight Investment, July 2023.

### CONCLUSION: GREEN PROTECTION CONSOLIDATES GLOBALIZATION'S RETREAT INTO "REGIONALIZATION"

Green Protectionism continues the trend of globalization giving way to "regionalization", characterized by large trading blocks, each dominated by competing global superpowers. It is notable that this process is taking place on the heels of a pandemic-induced debate about global supply chain vulnerabilities and the need to address those vulnerabilities through supply chain diversification and restructuring, and the recent flaring of geopolitical tensions. We expect the US and its allies on one side and China on the other to continue developing competing spheres of influence.

On the margin, the global green transition will present a distinct set of opportunities and challenges with outcomes depending on, but not limited to, access to critical minerals and new technologies; availability of savings/resources to orchestrate the green transition; adoption of a relevant industrial policy or a decision to abstain from the subsidy arms race.

We believe macro investors should carefully consider the implications for growth, inflation and fiscal outlook by country.

### CONTRIBUTORS



Emin Hajiyev Senior Economist Insight Investment



Cynthia Mar EM Sovereign Analyst Insight Investment



Amol Chitgopker Senior Investment Content Specialist Insight Investment



### **IMPORTANT INFORMATION**

Material in this publication is for general information only. This material is not intended to be relied upon as a forecast, research or investment advice, and is not a recommendation, offer or solicitation to buy or sell any securities or to adopt any investment strategy. This document must not be used for the purpose of an offer or solicitation in any jurisdiction or in any circumstances in which such offer or solicitation is unlawful or otherwise not permitted. This document should not be duplicated, amended or forwarded to a third party without consent from Insight Investment.

This material may contain 'forward looking' information that is not purely historical in nature. Such information may include, among other things, projections and forecasts. Forecasts are not guarantees.

#### Past performance is not indicative of future results.

Investment in any strategy involves a risk of loss which may partly be due to exchange rate fluctuations.

Index returns are for illustrative purposes only and are used in the context of our macro-economic models and analysis only. Returns cannot be linked to any fund or investment strategy and results do not represent or infer any links to actual fund or strategy performance. Index performance returns do not reflect any management fees, transaction costs or expenses. Indices are unmanaged and one cannot invest directly in an index.

Insight does not provide tax or legal advice to its clients and all investors are strongly urged to seek professional advice regarding any potential strategy or investment.

References to future returns are not promises or even estimates of actual returns a client portfolio may achieve. Assumptions, opinions and estimates are provided for illustrative purposes only. They should not be relied upon as recommendations to buy or sell securities. Forecasts of financial market trends that are based on current market conditions constitute our judgment and are subject to change without notice.

The information and opinions are derived from proprietary and non-proprietary sources deemed by Insight Investment to be reliable, are not necessarily all-inclusive and are not guaranteed as to accuracy. As such, no warranty of accuracy or reliability is given and no responsibility arising in any other way for errors and omissions (including responsibility to any person by reason of negligence) is accepted by Insight Investment, its officers, employees or agents. Reliance upon information in this material is at the sole discretion of the reader.

Telephone conversations may be recorded in accordance with applicable laws.

For clients and prospects of Insight Investment Management (Global) Limited: Issued by Insight Investment Management (Global) Limited. Registered in England and Wales. Registered office 160 Queen Victoria Street, London EC4V 4LA; registered number 00827982.

For clients and prospects of Insight Investment Funds Management Limited: Issued by Insight Investment Funds Management Limited. Registered in England and Wales. Registered office 160 Queen Victoria Street, London EC4V 4LA; registered number 01835691.

For clients and prospects of Insight Investment Management (Europe) Limited: Issued by Insight Investment Management (Europe) Limited. Registered office Riverside Two, 43-49 Sir John Rogerson's Quay, Dublin, D02 KV60. Registered in Ireland. Registered number 581405. Insight Investment Management (Europe) Limited is regulated by the Central Bank of Ireland. CBI reference number C154503.

For clients and prospects of Insight Investment International Limited: Issued by Insight Investment International Limited. Registered in England and Wales. Registered office 160 Queen Victoria Street, London EC4V 4LA; registered number 03169281.

Insight Investment Management (Global) Limited, Insight Investment Funds Management Limited and Insight Investment International Limited are authorised and regulated by the Financial Conduct Authority in the UK. Investment Management (Global) Limited and Insight Investment International Limited may operate in certain European countries in accordance with local regulatory requirements.

For clients and prospects based in Singapore: This material is for Institutional Investors only. This documentation has not been registered as a prospectus with the Monetary Authority of Singapore. Accordingly, it and any other document or material in connection with the offer or sale, or invitation for subscription or purchase, of Shares may not be circulated or distributed, nor may Shares be offered or sold, or be made the subject of an invitation for subscription or purchase, whether directly or indirectly, to persons in Singapore other than (i) to an institutional investor pursuant to Section 304 of the Securities and Futures Act, Chapter 289 of Singapore (the 'SFA') or (ii) otherwise pursuant to, and in accordance with the conditions of, any other applicable provision of the SFA.

For clients and prospects based in Australia and New Zealand: This material is for wholesale investors only (as defined under the Corporations Act in Australia or under the Financial Markets Conduct Act in New Zealand) and is not intended for distribution to, nor should it be relied upon by, retail investors.

Both Insight Investment Management (Global) Limited and Insight Investment International Limited are exempt from the requirement to hold an Australian financial services licence under the Corporations Act 2001 in respect of the financial services; and both are authorised and regulated by the Financial Conduct Authority (FCA) under UK laws, which differ from Australian laws. If this document is used or distributed in Australia, it is issued by Insight Investment Australia Pty Ltd (ABN 69 076 812 381, AFS License No. 230541) located at Level 2, 1-7 Bligh Street, Sydney, NSW 2000.

For clients and prospects of Insight North America LLC: Insight North America LLC is a registered investment adviser under the Investment Advisers Act of 1940 and regulated by the US Securities and Exchange Commission. INA is part of 'Insight' or 'Insight Investment', the corporate brand for certain asset management companies operated by Insight Investment Management Limited including, among others, Insight Investment Management (Global) Limited, Insight Investment International Limited and Insight Investment Management (Europe) Limited (IIMEL).

© 2023 Insight Investment. All rights reserved.