

DAILY SKETCHES 2023

## Riding the waves of structural trends

### **DAILY SKETCHES 2023**

Contents	
At home	3
At work	8
In the lab	14
In the economy	20
On the planet	26

Robeco's Thematic Investing team monitors markets and global trends closely. Every morning our analysts collect the most relevant and intriguing graph or chart for you and present it with their commentary in the Daily Sketch.

## If you want to receive our Daily Sketch by email, please subscribe



Marketing materials for professional investors only, not for onward distribution.

All graphics presented are collected from Bloomberg data or other public sources. They do not necessarily reflect the opinion of Robeco. Please cite all references or quote the original source if replicating content.

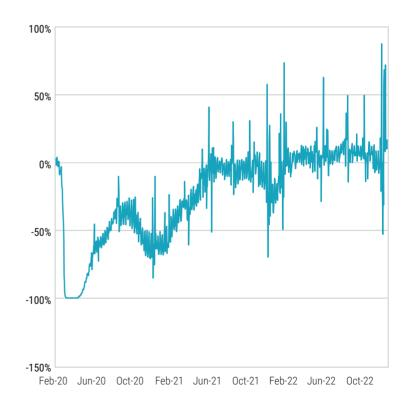
## consumer 1. At home

#### AT HOME

### **Resilient chefs**

Nearly three years on from the pandemicforced closures, and despite the subsequent impact of food inflation and staff shortages, the restaurant industry has largely recovered. Data from Open Table shows that, on average, the number of seated diners at restaurants that had reopened was 3.4% higher in 2022 than in pre-pandemic 2019. Notably during the fourth guarter of 2022 seated diners were on average 7.2% higher than in the corresponding period of 2019, with several days well above 50%. While a recession would hamper discretionary consumer spending, chefs, waitstaff, and restauranters have demonstrated remarkable resilience over the last few years.

#### Seated diners relative to 2019



Source: OpenTable, January 2023

### Now streaming

Wakanda may be forever, but the future of movie theaters is less certain. With theaters shuttered in 2020, box office revenues naturally plummeted. In 2021, global theatrical revenues jumped 70%. Super heroes like Spiderman drew audiences back to the big screen. In 2022 the recovery continued, rising 27% year on year as studios released further installments of big franchises like Avatar, Top Gun, and Jurassic World. Nevertheless, the global box office in 2022 was still 39% beneath the market in 2019 In the US total attendance in 2022, as measured by the number of tickets sold, was 34% lower than in 2019. The decline in movie theater attendance began well before the pandemic as flat-screen technology improved, streaming services gained ground, and as content producers shifted focus from tentpole releases toward similarly produced television series like Game of Thrones and Stranger Things. Those developments also drove continued declines in cable television. with US subscribers falling from 100 million in 2012 to 70 million in 2022. Big hits are now streaming on a television near you.

#### Box office revenues and attendance

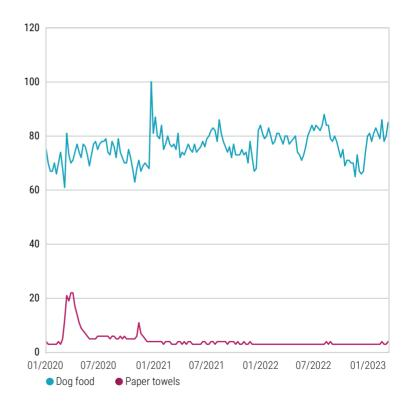


Sources: MPAA, Gower Street Analytics, 2023

### **Forever home**

In the early days of the pandemic, shortages of everything from cleaning supplies to webcams drove consumers online in search for available supply. The team at Google Search assembled a broad collection of trends that the firm classified into three buckets: Normal, trends that did change; Abnormal, those that spiked; and New Normal, trends that rose and remained high. Search interest in paper products like paper towels and toilet tissue rose more than five-fold from January 2020 to April 2020, but has since waned. As the pandemic wore on and families remained at home, interest in hobbies like baking and gardening spiked, but have also since faded. Interest in pets on the other hand has remained strong. As pet ownership has been growing steadily for years, there was a less noticeable jump in pet adoption search interest than news stories at the time suggested. However, interest in pet health and nutrition did rise and for instance Google search interest for dog food remains roughly 13% higher today than pre-pandemic levels.

#### Google search trends relative interest

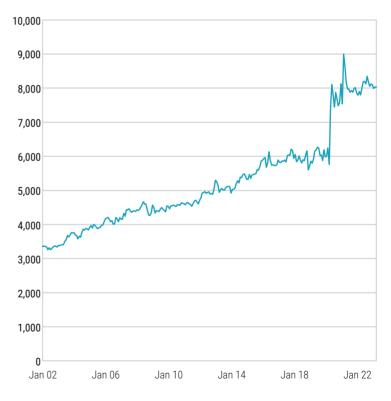


Source: Google, March 2023

## **Bicycle across America**

During the long period of Covid lockdowns, cycling and bicycle sales sped ahead as people around the world looked to exercise and get around in the fresh air. While the boom in sales largely abated as economies reopened, this has been less so in the United States, according to a new report from the US Bureau of Transportation Statistics. In 2019, average monthly consumer expenditures on bicycles and accessories in the US totaled USD 6 billion, and jumped to a peak of just under USD 9 billion in March 2021. Average monthly expenditures during 2022 and into 2023 have remained stable at just over USD 8 billion - 33% higher than in 2019. While data on bicycle usage is less available, the report notes that ridership for the six largest docked bicycle rental services in city centers is up 42% since the start of the pandemic.

#### US bicycle & accessory expenditures by month (USD mln)



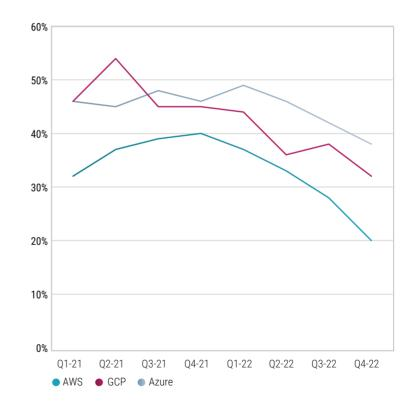
Source: US Bureau of Transportation Statistics, May 2023

enterprise, industry, office **2. At work** 

## Low-flying clouds

Gravity appears to be eating cloud computing growth. The results of the three largest global public cloud computing platforms - Amazon's AWS, Microsoft's Azure and Google's GCP demonstrate decelerating sales growth. Combined, annual sales growth for the leading three fell to 26% during the fourth guarter of 2022 compared to 51% in the year's prior quarter. Citing economic weakness and increased scrutiny on enterprise technology budgets following the acceleration of the last few years, company-issued guidance suggests growth will slow further during 2023. Despite the slowdown, the three combined generated more than USD 160 billion in 2022; USD 40 billion more than in the prior year. Furthermore, the growth rate for cloud remains well above the tech industry as a whole, with Gartner forecasting that IT budgets will rise just 2.4% in 2023, including spending on software rising 9.3%.

#### Public cloud computing revenue growth rates



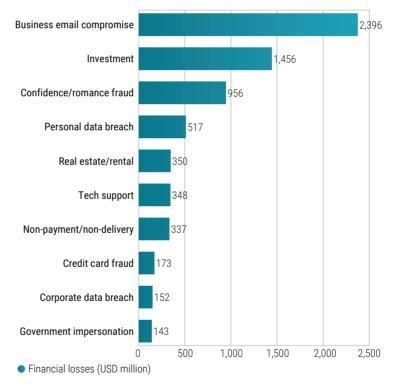
Source: Company filings, 2023

Note: Growth depicted in constant currency, except GCP

## **Cybercrime complaints**

In 2021, the US experienced a large increase in cyberattacks and malicious cyberactivity. The FBI's complaint center received a record number of 847.373 complaints from the American public, which was an increase of 7% from 2021. with potential losses exceeding USD 6.9 billion; up 64% from 2020. Most victims, or at least those who report it, are older Americans with 43% of potential losses incurred by people over 50. To fight cybercrime the FBI established the Recovery Asset Team (RAT) and was able to freeze USD 328 million for victims who made transfers to domestic accounts under fraudulent pretenses. However, this is just 5% of the total potential losses. As economies digitalize further, cyberattacks are likely to increase - which bodes well for companies selling cybersecurity products and services.

### The FBI received 850,000 cybercrime complaints with potential losses of USD 6.9 billion in 2021

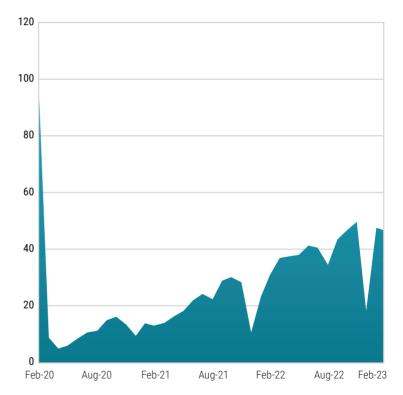


Source: US Federal Bureau of Investigation, 2022

## **Empty desks**

Three years after Corona virus restrictions sent all but essential workers home. restaurants, stores, and schools have largely reopened as before, while offices remain half empty. Data from office security systems provider Kastle Systems shows US office occupancy reached 50.1% last month. Data varies by metro area with office occupancy at 41% in San Jose, 47% in New York, and 66% in Austin. In Europe, real estate services provider Savills' data showed a similar trend with office occupancy in mid-2022 reaching just 32% in London and 54% in Paris. In Asia, Jones Lang Lasalle data shows office occupancy has returned to 75% in cities like Seoul and Tokyo. According to collaboration software Slack's global survey of office workers, 49% of employees maintain a hybrid work schedule, 35% have returned to the office full time, and 17% are fully remote. These varied working arrangements impact not only office culture, but also create a challenge for many related services from local cafes to public transit.

#### Office occupancy percentage, NY Metro area

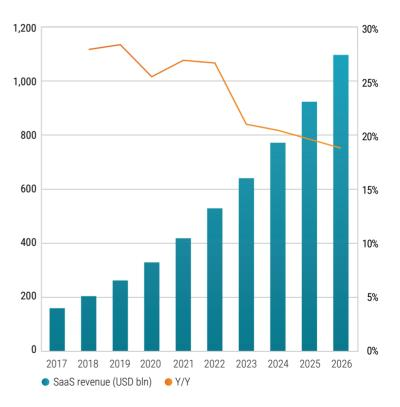


Source: Kastle Systems, March 2023

## Transform

In April 2020, Microsoft CEO Satva Nadella said on a company earnings call, "We have seen two years' worth of digital transformation in two months." Indeed, as the world went into lockdown, companies guickly facilitated remote working systems, stores raced to facilitate online orders and curbside pickup, and Michelinstarred chefs joined fast-food restaurants on food delivery apps. In 2020, video meeting minutes on Zoom rose 31-fold to an annualized 3.2 trillion minutes and the gross value of sales on Shopify's ecommerce platform rose 96% year on year to USD 120 billion. Three years on from the start of the pandemic, as economies around the world have reopened, and as companies take stock of varied digital initiatives, software growth has slowed. According to technology market analysis firm IDC, Software as a Service (SaaS) revenues expanded at a compound annual growth rate of 27% over the last five years. IDC expects this growth to decelerate to 20% over the next four years.

#### Software as a service revenue & growth



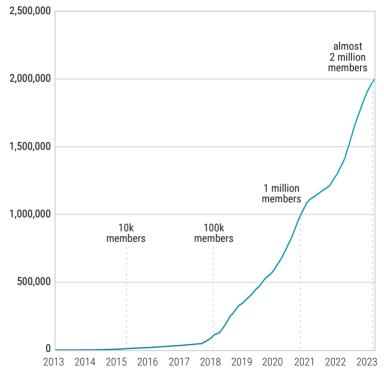
Sources: IDC, Bloomberg, 2023

## **Digital nomads still going strong**

In 2021, during the pandemic, we wrote that a growing group of people was taking working away from the office a step further: they were working from anywhere. Thanks to the internet, digital nomads can work fully remotely, and they regularly move around between places like Bali, Tulum and Costa Rica. Despite the pandemic being behind us, the number of digital nomads seemingly continues to grow.

Subreddit r/digitalnomad is a popular social media meeting place for digital nomads and has doubled its number of members from one million in 2021 to almost two million now. Thousands of years ago, before the agricultural revolution, leading a nomadic lifestyle around in search of food was the norm. Nowadays technologies such as video conferencing and collaboration software enable all of us to revisit the nomadic lifestyle again, also in a search for freedom instead of just out of necessity or tradition.

#### Members of Reddit subforum 'digitalnomad'



Source: subredditstats, 2023

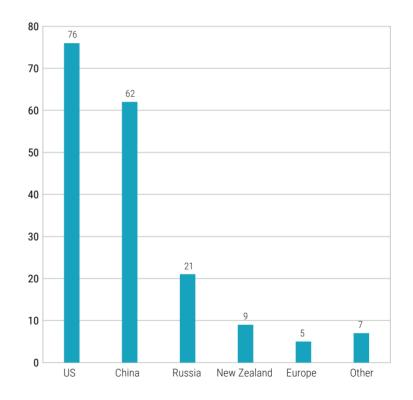
# TECHNOLOGY & SCIENCE

100

### Space race

The space age is having a comeback. After more than sixty years of rocket launches, there are now over 11,000 satellites in Earth's orbit. While 30% of these are inactive, the pace of new deployments is accelerating the base of active units. After a record year of successful launches, nearly 2,500 satellites were deployed in 2022 alone. Where the early space race was contested by nations, today's space age is led by commercial interests. To facilitate reduced latency of data transmissions. the majority of launch activity centers on Low Earth Orbiting (LEO) satellites that have an altitude of 2.000 kilometers or less. Notably, of the roughly 4,500 operational LEO satellites weighing at least 100 kilograms, 3,300 of those are owned by a single private entity, the communications company Starlink.

#### Succesful rocket launches, 2022

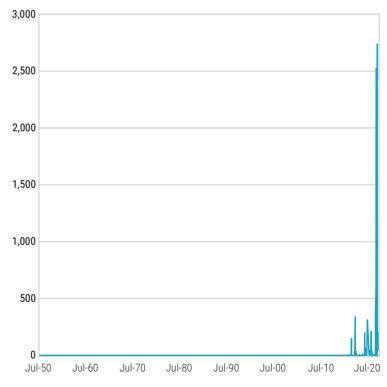


Source: Journal of Nature, Jonathan McDowell, January 2023

## Large models

The speed of recent advances in AI and company announcements has been difficult to keep up with this year. As AI software models have improved, the technology has also required increasing training and computational capacity to power the systems. Before 2010, according to a 2022 paper by the University of Aberdeen's Jaime Sevilla et al., Al training computer requirements increased in a similar pattern to Moore's law, doubling every 20 months. Since 2015 and the development of large-scale models, there has been a 10 to 100-fold increase in the computational requirements of AI systems. For instance, in 2016, Google's AlphaGo model, known for beating the world champion at the game Go, required 1.8 million petaFLOPs (one quadrillion floating point operations per second). Released in 2020, OpenAl's GPT-3 required 314 million petaFLOPs to be trained

#### AI training computational requirements in petaFLOPs



(1,000,000)

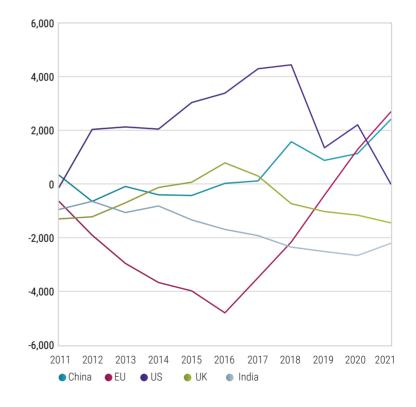
Source: 'Compute trends across three eras of machine learning',

Sevilla et al., March 2022

## **Brain gain**

In the last decade, international net flows of scientific authors have changed substantially. The US initially saw net inflows of scientific authors, but this has reversed course now to a small negative outflow. Meanwhile, China and the European Union are experiencing net inflows of scientific authors. In general, there has been a significant increase in the number of scientific authors from one country to another. This trend has been driven by factors such as the availability of funding, career opportunities, and the desire for collaboration with other researchers. However, this movement of scientific authors can also create challenges for both the source and destination countries, including brain drain, the loss of valuable expertise, and the need for policy responses to manage the flow of talent

#### International net flows of scientific authors

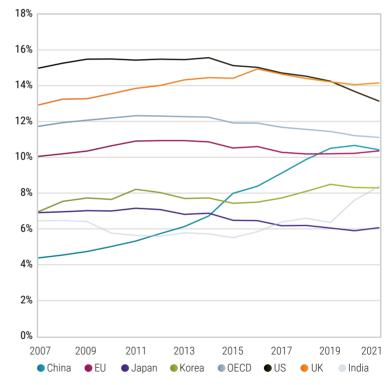


Source: OECD calculations based on Elsevier Scopus Custom Data, 2023

### **Scientific excellence**

Yesterday we wrote about how international flows of scientific authors have changed from going to the US to going to China and the European Union. Today we look at an indicator of 'excellence': the percentage of scientific publications produced in a country that make it to the top 10% most cited papers in their respective scientific fields. The US long reigned at the top with about 15% of its scientific publications ending up in the top 10% most cited ones. However, the US has been overtaken by the UK. China and India have been making gains as well. Developing countries are improving the quality of their scientific publications either way, as the share of scientific publications from the OECD, a group of developed countries, is slowly dropping.

### Percentage of scientific publications among the world's top 10% top-cited publications

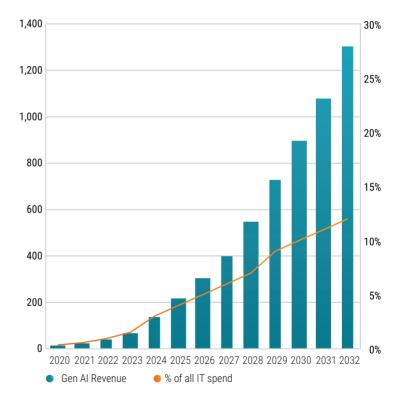


Source: OECD calculations based on Elsevier Scopus Custom Data, 2023

## **Artificial ingredients**

In the 1960s, Stanford University professor Roy Amara noted that 'we overestimate the impact of technology in the short term and underestimate the effect in the long run.' It is also possible that sometimes the reverse is true. This week Bloomberg released a report forecasting that by 2032, revenues from generative artificial intelligence (AI) will reach USD 1.3 trillion, and account for 12% of all information technology spending. Given generative AI is a subset of the field, the forecast implies that total Al revenues will be even higher. Indeed, the high cost of training and operating computer-intensive AI software has materially lifted recent technology company results, particularly for providers of high-speed processors. Notably, mentions of AI during recent technology sector earnings conference calls rose more than five-fold year on year. As with statements like 'organic' and 'all natural' found on food packaging, it is worth taking the time to read the ingredients to better understand the claim

#### Bloomberg forecast for generative AI revenues (USD bln)



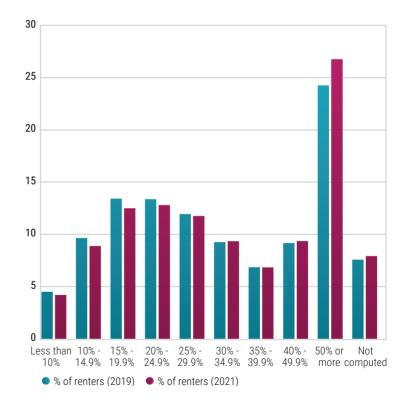
Sources: Bloomberg, IDC, June 2023

## economy and markets 4. In the economy

### **Strained renters**

Many renters in the US are facing affordability problems. When the Joint Center for Housing Studies of Harvard University estimates the extent of housing affordability problems, they typically start by measuring the number and share of households paying more than 30% of their income for shelter. This widely used metric is based on the notion that, when spending on housing exceeds the 30% threshold, people don't have enough money left over to pay for life's other necessities. In 2021, 47% of US households that were renters paid 30% or more of their income on rent. That is up from 45% in 2019. In other words, rents have increased more than household incomes for those who rent. A sizeable portion of US households spend 50% or more of their income on rent: 24% in 2021. an increase from 2019's 22% While some receive rent support from state or local government, resulting in lower net rents as a percentage of household income, the US Census Bureau unfortunately has not provided that data.

#### Gross rent as a percentage of household income in the US

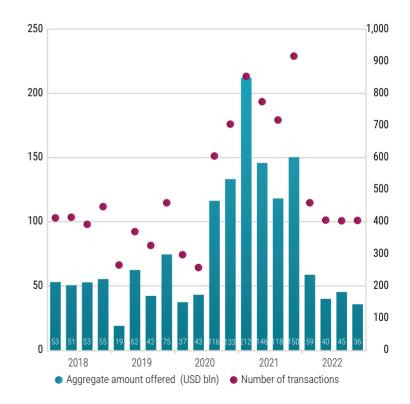


Source: US Census Bureau, 2022

## No IPO

Rising interest rates, lower valuations and more risk awareness have decreased the demand from initial public offerings (IPOs) among investors. This is why the global number of initial public offerings halved from about 800 per guarter in 2021 to 400 in 2022. The aggregate amount offered in IPOs decreased even more, from about USD 150 billion per guarter in 2021 to USD 50 billion in 2022. The three largest IPOs in terms of amount offered in 2022 were Porsche at USD 9.1 billion. Dubai Electricity & Water Authority at USD 6.1 billion and Life Insurance Corporation of India at USD 2.7 billion. Asia led the market with USD 50 billion being offered in IPOs in 2022. In terms of sectors. companies categorized as consumer discretionary offered the most with USD 22 billion

#### Global initial public offering (IPO) activity

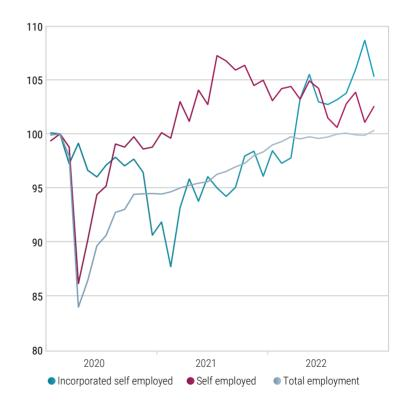


Source: S&P Global, January 2023

## Self starter

During the pandemic, driven by layoffs and on-the-job stress, there was a jump in husiness formation and in selfemployment. Nearly three years on, the self-employment, either through incorporation or without, has continued to outpace the total employment index. As of December 2022, benchmarked against employment levels in February 2020, the total employment index in the US has just fully recovered to 100.3. Meanwhile the index of self-employment through incorporation reached 105.3 in December 2022 while those directly self-employed reached 102.5. With layoffs in the technology sector accelerating this year, it is likely self-employment models will see a further increase for those knowledge workers. With a potential recession on the horizon, the question for these selfstarters is, will they find clients for their new ventures?

#### US total and self employment index

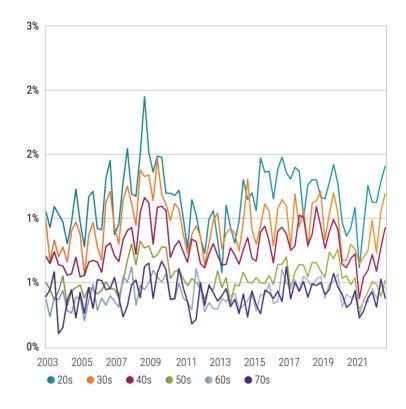


Source: US Bureau of Labor Statistics, Federal Reserve Bank of St. Louis

### Auto strain

As if young people didn't have enough to worry about, making payments on their automotive loans is increasingly a concern. Over the last two and half years, the balance of outstanding auto loans has accelerated in the US, particularly for younger consumers. Between 2020 and 4Q22, auto loans among those aged 18 to 29 grew 31% versus those aged 40 to 49 at 23%. Although most of these loans were extended before interest rates began to rise, inflationary pressure on budgets has contributed to rising delinguency rates. While these have consistently been higher among younger consumers anyway, that trend accelerated over the last year. With student loan payment deferment programs scheduled to expire later this year, many younger consumers feel added pressure to realign budget priorities.

#### Flow into 90+ day past due auto loan by age group



Source: US Federal Reserve Bank of New York, February 2023

## **Raise the roof**

According to the US Department of the Treasury, the US has carried debt since its founding, ending the revolutionary war with USD 75 million in debt outstanding. Today, the US national debt exceeds USD 31.4 trillion. As a recent Visual Capitalist post depicts, the US debt would be equivalent to almost eight of Chicago's 110-story Willis Towers constructed of stacked one-dollar bills. While it is difficult to predict the outcome of the current debate on the statutory debt ceiling, which the US may soon reach, it is worth noting that the country has not generated a budget surplus since 2001. Further, even if the US could balance its budget, interest expenses on existing debt, estimated at USD 395.5 billion this fiscal year, represents one of the government's largest expense items, accounting for 6.8% of all federal spending.

#### **US National Debt**



Source: US Department of the Treasury, April 2023

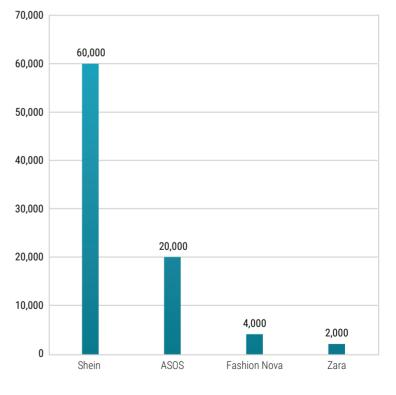
SUSTAINABILITY & SOLUTIONS

## 5. On the planet

## **Fast fashion**

Over the past two decades, shopping has become easier, faster and more digital. Many people are no longer shopping for clothes - they are shopping for content to share with the world. Companies like Shein and ASOS have built their business model. around the seemingly insatiable demand from a certain group of consumers. By digitalizing large parts of their business and working directly with many manufacturers, these companies have been able to reduce prices and production times. Producing small batches of clothes (just 50-100 each time) and often cutting corners to manufacture affordable items guickly, these fast fashion companies have adopted the 'test and repeat' model made famous by Inditex and H&M, but now at a much higher pace. However, they face a trade-off between offering ever-lower prices and becoming more sustainable. The large guantities produced, and clothes' potentially short lifetimes negatively impact the environment. We have written about which improvements can be made in our white paper 'The future of fashion'.

#### New designs offered each month by fast fashion companies

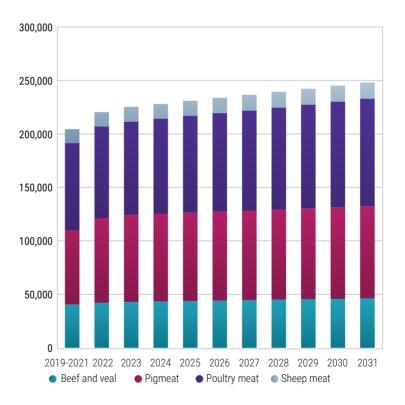


Sources: Gittemary, ASOS, Indigo 9 Digital, 2022

### **Meat eaters**

Meat consumption is expected to increase in both developed and developing countries in the next decade, according to the UN's Food and Agricultural Organization. Growth is slow though. Currently, per capita meat consumption in developed countries is 69.5 kilograms compared to 27.6 kilograms in developing countries. Per capita consumption is expected to increase by just 0.3% per annum in developed countries and 0.8% in developing countries. Despite relatively low per capita consumption, developing countries are already the largest meat eaters on an absolute basis. They consume just over 200,000 kilotons per annum compared to 130,000 kilotons in developed countries. Pig and poultry are the highest growth categories in developing countries, at about 2% per annum

#### Meat consumption in developing countries (kiloton)

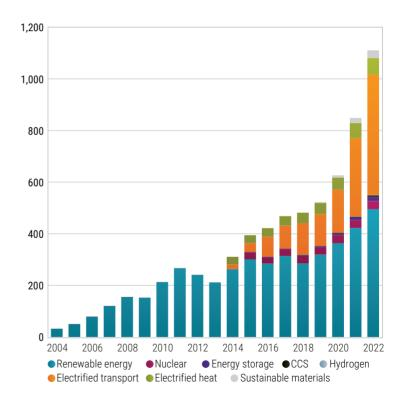


Source: Food and Agriculture Organization of the UN, 2022

## In transition

Despite a tough year in the markets, investment spending on the energy transition jumped 31% year on year in 2022, to USD 1.1 trillion according to Bloomberg New Energy Finance (BNEF). Notably, that strong progress came before initiatives like the US Inflation Reduction Act came into effect. Renewable energy. including wind and solar, remained the leading sector within the transition, rising 17% year on year to USD 495 billion. Coming up fast, rising 54% to USD 466 billion, were investments in electrified transport including passenger and commercial vehicles as well as charging infrastructure. These investments come at a time when the world is not only seeking to address climate change, but also to bolster energy independence and security.

#### Global investment spending in the energy transition (USD bln)



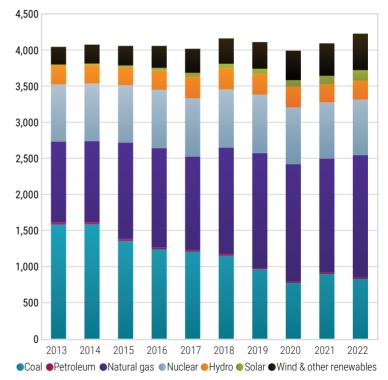
Source: Bloomberg New Energy Finance, February 2023

## Electrified

In recent years, the United States has seen significant changes in its electricity generation mix. The use of coal has declined, with natural gas becoming the primary source of electricity generation. Additionally, renewable energy sources such as wind and solar have become increasingly popular, with their share of the electricity mix growing steadily. The development of new technologies, such as battery storage, has also helped to integrate intermittent renewable sources into the grid. The transition to a cleaner, more diversified energy mix is expected to continue as states and utilities set aggressive carbon reduction targets and invest in new infrastructure to support renewable energy deployment. Interestingly, the total amount of electricity generated has not increased significantly despite a growing economy implying the US consumes less electric energy per dollar of GDP.

#### Electricity generation by power source in the US



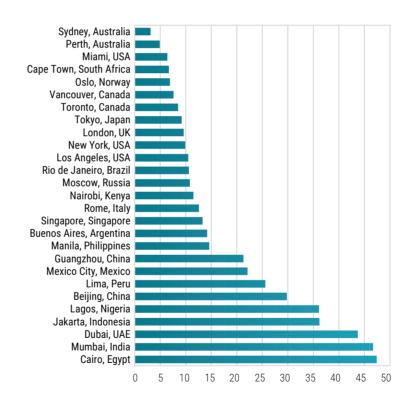


Source: US Energy Information Administration, 2023

## **Breathe**

The World Health Organization (WHO) estimates seven million premature deaths per year can be attributed to air pollution. Further, the World Bank estimates illness and death from air pollution reduces global GDP by 6.1%. Although just under 10% of the countries with sufficient data to assess have succeeded in reducing harmful air pollution levels below WHO guidelines, many cities are making strides. For instance, in Beijing, the concentration of harmful particulate matter measuring 2.5 microns (PM2.5) or smaller, fell 41% between 2018 and 2022. In Tokyo, PM2.5 concentrations fell by 30% over that period. Notably, in Sydney, which ranks among the best major cities in terms of air quality, PM2.5 concentrations still improved the most, falling 59% over the last four years.

#### Average PM2.5 Concentration (µg/m<sup>3</sup>), 2022



Sources: World Health Organization, IQAir, March 2023

#### Team

For nearly a quarter century, Robeco has been at the forefront of thematic investing – sensing early on the building under-currents of trends and their powerful potential for re-shaping business and society.

Our first thematic product was launched already in 1998 and over the next two decades, effective collaboration between Robeco's in-house investment teams has enabled the development of a diverse range of cuttingedge thematic investment strategies, from disruptive digitalization in finance and retail sectors to confronting environmental destruction and resource scarcity.

#### Strategy

We believe in the power of disruption from evolving demographics, technological advances and regulatory developments. Even as the human brain vastly underestimates the exponential growth of trends and their long-term impact, constant change defines our socioeconomic environment. By recognizing high-return industries that are positively affected by these changes and that offer attractive possibilities for new capital, we can identify and invest in those companies that are likely to be long-term, structural winners.

#### Important information

Robeco Institutional Asset Management B.V. has a license as manager of Undertakings for Collective Investment in Transferable Securities (UCITS) and Alternative Investment Funds (AIFs) ("Fund(s)") from the Netherlands Authority for the Financial Markets in Amsterdam. This marketing document is intended solely for professional investors. defined as investors qualifying as professional clients, who have requested to be treated as professional clients or are authorized to receive such information under any applicable laws. Robeco Institutional Asset Management B.V. and/or its related, affiliated and subsidiary companies, ("Robeco"), will not be liable for any damages arising out of the use of this document. Users of this information who provide investment services in the European Union have their own responsibility to assess whether they are allowed to receive the information in accordance with MiFID II regulations. To the extent this information qualifies as a reasonable and appropriate minor non-monetary benefit under MiFID II, users that provide investment services in the European Union are responsible for complying with applicable recordkeeping and disclosure requirements. The content of this document is based upon sources of information believed to be reliable and comes without warranties of any kind. Without further explanation this document cannot be considered complete. Any opinions, estimates or forecasts may be changed at any time without prior warning. If in doubt, please seek independent advice. This document is intended to provide the professional investor with general information about Robeco's specific capabilities but has not been prepared by Robeco as investment research and does not constitute an investment recommendation or advice to buy or sell certain securities or investment products or to adopt any investment strategy or legal, accounting or tax advice. All rights relating to the information in this document are and will remain the property of Robeco. This material may not be copied or shared with the public. No part of this document may be reproduced or published in any form or by any means without Robeco's prior written permission. Investment involves risks. Before investing, please note the initial capital is not guaranteed. Investors should ensure they fully understand the risk associated with any Robeco product or service offered in their country of domicile. Investors should also consider their own investment objective and risk tolerance level. Historical returns are provided for illustrative purposes only. The price of units may go down as well as up and past performance is no guarantee of future results. If the currency in

which the past performance is displayed differs from the currency of the country in which you reside, then you should be aware that due to exchange rate fluctuations the performance shown may increase or decrease if converted into your local currency. The performance data do not take account of the commissions and costs incurred when trading securities in client portfolios or for the issue and redemption of units. Unless otherwise stated, performances are i) net of fees based on transaction prices and ii) with dividends reinvested. Please refer to the prospectus of the Funds for further details. Performance is quoted net of investment management fees. The ongoing charges mentioned in this document are the ones stated in the Fund's latest annual report at closing date of the last calendar year. This document is not directed to or intended for distribution to or for use by any person or entity. who is a citizen or resident of or located in any locality, state, country or other jurisdiction where such distribution, document, availability or use would be contrary to law or regulation or which would subject any Fund or Robeco Institutional Asset Management B.V. to any registration or licensing requirement within such jurisdiction. Any decision to subscribe for interests in a Fund offered in a particular jurisdiction must be made solely on the basis of information contained in the prospectus, which information may be different from the information contained in this document. Prospective applicants for shares should inform themselves as to legal requirements which may also apply and any applicable exchange control regulations and taxes in the countries of their respective citizenship, residence or domicile. The Fund information, if any, contained in this document is gualified in its entirety by reference to the prospectus, and this document should, at all times, be read in conjunction with the prospectus. Detailed information on the Fund and associated risks is contained in the prospectus. The prospectus and the Key Information Document (PRIIP) for the Robeco Funds can all be obtained free of charge from Robeco's websites.

#### Additional information for US investors

Robeco is considered "participating affiliate" and some of their employees are "associated persons" of Robeco Institutional Asset Management US Inc. ("RIAM US") as per relevant SEC no-action guidance. Employees identified as associated persons of RIAM US perform activities directly or indirectly related to the investment advisory services provided by RIAM US. In those situations these individuals are deemed to be acting on behalf of RIAM US, a US SEC registered investment adviser. SEC regulations are applicable only to clients, prospects and investors of RIAM US. RIAM US is a wholly owned subsidiary of ORIX Corporation Europe N.V. and offers investment advisory services to institutional clients in the US.

#### Additional information for US Offshore investors - Reg S

The Robeco Capital Growth Funds have not been registered under the United States Investment Company Act of 1940, as amended, nor the United States Securities Act of 1933, as amended. None of the shares may be offered or sold, directly or indirectly in the United States or to any US Person. A US Person is defined as (a) any individual who is a citizen or resident of the United States for federal income tax purposes; (b) a corporation, partnership or other entity created or organized under the laws of or existing in the United States federal income tax regardless of whether such income is effectively connected with a United States trade or business. In the United States, this material may be distributed only to a person who is a "distributor", or who is not a "US person", as defined by Regulation S under the U.S. Securities Act of 1933 (as amended).

### Additional information for investors with residence or seat in Australia and New Zealand

This document is distributed in Australia by Robeco Hong Kong Limited (ARBN 156 512 659) ("RIAM BV"), which is exempt from the requirement to hold an Australian financial services license under the Corporations Act 2001 (Cth) pursuant to ASIC Class Order 03/1103. Robeco is regulated by the Securities and Futures Commission under the laws of Hong Kong and those laws may differ from Australian laws. This document is distributed only to "wholesale clients" as that term is defined under the Corporations Act 2001 (Cth). This document is not intended for distribution or dissemination, directly or indirectly, to any other class of persons. In New Zealand, this document is only available to wholesale investors within the meaning of clause 3(2) of Schedule 1 of the Financial Markets Conduct Act 2013 (FMCA). This document is not intended for public distribution in Australia and New Zealand.

### Additional information for investors with residence or seat in Austria

This information is solely intended for professional investors or eligible counterparties in the meaning of the Austrian Securities Oversight Act.

#### Additional information for investors with residence or seat in Brazil

The Fund may not be offered or sold to the public in Brazil. Accordingly, the Fund has not been nor will be registered with the Brazilian Securities Commission (CVM), nor has it been submitted to the foregoing agency for approval. Documents relating to the Fund, as well as the information contained therein, may not be supplied to the public in Brazil, as the offering of the Fund is not a public offering of securities in Brazil, nor may they be used in connection with any offer for subscription or sale of securities to the public in Brazil.

#### Additional information for investors with residence or seat in Brunei

The Prospectus relates to a private collective investment scheme which is not subject to any form of domestic regulations by the Autoriti Monetari Brunei Darussalam ("Authority"). The Prospectus is intended for distribution only to specific classes of investors as specified in section 20 of the Securities Market Order, 2013, and must not, therefore, be delivered to, or relied on by, a retail client. The Authority is not responsible for reviewing or verifying any prospectus or other documents in connection with this collective investment scheme. The Authority has not approved the Prospectus or any other associated documents nor taken any steps to verify the information set out in the Prospectus and has no responsibility for it. The units to which the Prospectus relates may be illiquid or subject to restrictions on their resale. Prospective purchasers of the units offered should conduct their own due diligence on the units.

### Additional information for investors with residence or seat in Canada

No securities commission or similar authority in Canada has reviewed or in any way passed upon this document or the merits of the securities described herein, and any representation to the contrary is an offence. Robeco Institutional Asset Management B.V. relies on the international dealer and international adviser exemption in Quebec and has appointed McCarthy Tétrault LLP as its agent for service in Quebec.

### Additional information for investors with residence or seat in the Republic of Chile

Neither Robeco nor the Funds have been registered with the Comisión para el Mercado Financiero pursuant to Law no. 18.045, the Ley de Mercado de Valores and regulations thereunder. This document does not constitute an offer of or an invitation to subscribe for or purchase shares of the Funds in the Republic of Chile, other than to the specific person who individually requested this information on their own initiative. This may therefore be treated as a "private offering" within the meaning of Article 4 of the Ley de Mercado de Valores (an offer that is not addressed to the public at large or to a certain sector or specific group of the public).

### Additional information for investors with residence or seat in Colombia

This document does not constitute a public offer in the Republic of Colombia. The offer of the fund is addressed to less than one hundred specifically identified investors. The fund may not be promoted or marketed in Colombia or to Colombian residents, unless such promotion and marketing is made in compliance with Decree 2555 of 2010 and other applicable rules and regulations related to the promotion of foreign funds in Colombia. The distribution of this Prospectus and the offering of Shares may be restricted in certain iurisdictions. The information contained in this Prospectus is for general guidance only, and it is the responsibility of any person or persons in possession of this Prospectus and wishing to make application for Shares to inform themselves of, and to observe. all applicable laws and regulations of any relevant jurisdiction. Prospective applicants for Shares should inform themselves of any applicable legal requirements, exchange control regulations and applicable taxes in the countries of their respective citizenship, residence or domicile

### Additional information for investors with residence or seat in the Dubai International Financial Centre (DIFC), United Arab Emirates

This material is distributed by Robeco Institutional Asset Management B.V. (DIFC Branch) located at Office 209, Level 2, Gate Village Building 7, Dubai International Financial Centre, Dubai, PO Box 482060, UAE. Robeco Institutional Asset Management B.V. (DIFC Branch) is regulated by the Dubai Financial Services Authority ("DFSA") and only deals with Professional Clients or Market Counterparties and does not deal with Retail Clients as defined by the DFSA.

#### Additional information for investors with residence or seat in France

Robeco Institutional Asset Management B.V. is at liberty to provide services in France. Robeco France is a subsidiary of Robeco whose business is based on the promotion and distribution of the group's funds to professional investors in France.

#### Additional information for investors with residence or seat in Germany

This information is solely intended for professional investors or eligible counterparties in the meaning of the German Securities Trading Act.

#### Additional information for investors with residence or seat in Hong Kong

The contents of this document have not been reviewed by the Securities and Futures Commission ("SFC") in Hong Kong. If there is any doubt about any of the contents of this document, independent professional advice should be obtained. This document has been distributed by Robeco Hong Kong Limited ("Robeco"). Robeco is regulated by the SFC in Hong Kong.

### Additional information for investors with residence or seat in Indonesia

The Prospectus does not constitute an offer to sell nor a solicitation to buy securities in Indonesia.

#### Additional information for investors with residence or seat in Italy

This document is considered for use solely by qualified investors and private professional clients (as defined in Article 26 (1) (b) and (d) of Consob Regulation No. 16190 dated 29 October 2007). If made available to Distributors and individuals authorized by Distributors to conduct promotion and marketing activity, it may only be used for the purpose for which it was conceived. The data and information contained in this document may not be used for communications with Supervisory Authorities. This document does not include any information to determine, in concrete terms, the investment inclination and, therefore, this document cannot and should not be the basis for making any investment decisions.

#### Additional information for investors with residence or seat in Japan

This document is considered for use solely by qualified investors and is distributed by Robeco Japan Company Limited, registered in Japan as a Financial Instruments Business Operator, [registered No. the Director of Kanto Local Financial Bureau (Financial Instruments Business Operator), No.2780, Member of Japan Investment Advisors Association].

### Additional information for investors with residence or seat in South Korea

The Management Company is not making any representation with respect to the eligibility of any recipients of the Prospectus to acquire the Shares therein under the laws of South Korea, including but not limited to the Foreign Exchange Transaction Act and Regulations thereunder. The Shares have not been registered under the Financial Investment Services and Capital Markets Act of Korea, and none of the Shares may be offered, sold or delivered, or offered or sold to any person for re-offering or resale, directly or indirectly, in South Korea or to any resident of South Korea except pursuant to applicable laws and regulations of South Korea.

### Additional information for investors with residence or seat in Liechtenstein

This document is exclusively distributed to Liechtenstein-based, duly licensed financial intermediaries (such as banks, discretionary portfolio managers, insurance companies, fund of funds) which do not intend to invest on their own account into Fund(s) displayed in the document. This material is distributed by Robeco Switzerland Ltd, postal address: Josefstrasse 218, 8005 Zurich, Switzerland. LGT Bank Ltd., Herrengasse 12, FL-9490 Vaduz, Liechtenstein acts as the representative and paying agent in Liechtenstein. The prospectus, the Key Information Documents (PRIIP)the articles of association, the annual and semi-annual reports of the Fund(s) may be obtained from the representative or via the website.

### Additional information for investors with residence or seat in Malaysia

Generally, no offer or sale of the Shares is permitted in Malaysia unless where a Recognition Exemption or the Prospectus Exemption applies: NO ACTION HAS BEEN, OR WILL BE, TAKEN TO COMPLY WITH MALAYSIAN LAWS FOR MAKING AVAILABLE, OFFERING FOR SUBSCRIPTION OR PURCHASE, OR ISSUING ANY INVITATION TO SUBSCRIBE FOR OR PURCHASE OR SALE OF THE SHARES IN MALAYSIA OR TO PERSONS IN MALAYSIA AS THE SHARES ARE NOT INTENDED BY THE ISSUER TO BE MADE AVAILABLE, OR MADE THE SUBJECT OF ANY OFFER OR INVITATION TO SUBSCRIBE OR PURCHASE, IN MALAYSIA. NEITHER THIS DOCUMENT NOR ANY DOCUMENT OR OTHER MATERIAL IN CONNECTION WITH THE SHARES SHOULD BE DISTRIBUTED, CAUSED TO BE DISTRIBUTED OR CIRCULATED IN MALAYSIA. NO PERSON SHOULD MAKE AVAILABLE OR MAKE ANY INVITATION OR OFFER OR INVITATION TO SELL OR PURCHASE THE SHARES IN MALAYSIA UNLESS SUCH PERSON TAKES THE NECESSARY ACTION TO COMPLY WITH MALAYSIAN LAWS.

### Additional information for investors with residence or seat in Mexico

The funds have not been and will not be registered with the National Registry of Securities or maintained by the Mexican National Banking and Securities Commission and, as a result, may not be offered or sold publicly in Mexico. Robeco and any underwriter or purchaser may offer and sell the funds in Mexico on a private placement basis to Institutional and Accredited Investors, pursuant to Article 8 of the Mexican Securities Market Law.

#### Additional information for investors with residence or seat in Peru

The Superintendencia del Mercado de Valores (SMV) does not exercise any supervision over this Fund and therefore the management of it. The information the Fund provides to its investors and the other services it provides to them are the sole responsibility of the Administrator. This Prospectus is not for public distribution.

#### Additional information for investors with residence or seat in Singapore

This document has not been registered with the Monetary Authority of Singapore ("MAS"). Accordingly, this document may not be circulated or distributed directly or indirectly to persons in Singapore other than (i) to an institutional investor under Section 304 of the SFA, (ii) to a relevant person pursuant to Section 305(1), or any person pursuant to Section 305(2), and in accordance with the conditions specified

in Section 305, of the SFA, or (iii) otherwise pursuant to, and in accordance with the conditions of, any other applicable provision of the SFA. The contents of this document have not been reviewed by the MAS. Any decision to participate in the Fund should be made only after reviewing the sections regarding investment considerations, conflicts of interest, risk factors and the relevant Singapore selling restrictions (as described in the section entitled "Important information for Singapore Investors") contained in the prospectus. Investors should consult their professional adviser if you are in doubt about the stringent restrictions applicable to the use of this document, regulatory status of the Fund, applicable regulatory protection, associated risks and suitability of the Fund to your objectives. Investors should note that only the Sub-Funds listed in the appendix to the section entitled "Important information for Singapore Investors" of the prospectus ("Sub-Funds") are available to Singapore investors. The Sub-Funds are notified as restricted foreign schemes under the Securities and Futures Act, Chapter 289 of Singapore ("SFA") and invoke the exemptions from compliance with prospectus registration requirements pursuant to the exemptions under Section 304 and Section 305 of the SFA. The Sub-Funds are not authorized or recognized by the MAS and shares in the Sub-Funds are not allowed to be offered to the retail public in Singapore. The prospectus of the Fund is not a prospectus as defined in the SFA. Accordingly, statutory liability under the SFA in relation to the content of prospectuses does not apply. The Sub-Funds may only be promoted exclusively to persons who are sufficiently experienced and sophisticated to understand the risks involved in investing in such schemes, and who satisfy certain other criteria provided under Section 304, Section 305 or any other applicable provision of the SFA and the subsidiary legislation enacted thereunder. You should consider carefully whether the investment is suitable for you. Robeco Singapore Private Limited holds a capital markets services license for fund management issued by the MAS and is subject to certain clientele restrictions under such license.

#### Additional information for investors with residence or seat in Spain

Robeco Institutional Asset Management B.V., Sucursal en España with identification number W0032687F and having its registered office in Madrid at Calle Serrano 47-14°, is registered with the Spanish Commercial Registry in Madrid, in volume 19.957, page 190, section 8, sheet M-351927 and with the National Securities Market Commission (CNMV) in the Official Register of branches of European investment services companies, under number 24. The investment funds or SICAV mentioned in this document are regulated by the corresponding authorities of their country of origin and are registered in the Special Registry of the CNMV of Foreign Collective Investment Institutions marketed in Spain.

### Additional information for investors with residence or seat in South Africa

Robeco Institutional Asset Management B.V. is registered and regulated by the Financial Sector Conduct Authority in South Africa.

### Additional information for investors with residence or seat in Switzerland

The Fund(s) are domiciled in Luxembourg. This document is exclusively distributed in Switzerland to qualified investors as defined in the Swiss Collective Investment Schemes Act (CISA). This material is distributed by Robeco Switzerland Ltd, postal address: Josefstrasse 218, 8005 Zurich. ACOLIN Fund Services AG, postal address: Leutschenbachstrasse 50, 8050 Zürich, acts as the Swiss representative of the Fund(s). UBS Switzerland AG, Bahnhofstrasse 45, 8001 Zurich, postal address: Europastrasse 2, P.O. Box, CH-8152 Opfikon, acts as the Swiss paying agent. The prospectus, the Key Information Documents (PRIIP), the articles of association, the annual and semi-annual reports of the Fund(s), as well as the list of the purchases and sales which the Fund(s) has undertaken during the financial year, may be obtained, on simple request and free of charge, at the office of the Swiss representative ACOLIN Fund Services AG. The prospectuses are also available via the website.

#### Additional information relating to RobecoSAM-branded funds/ services

Robeco Switzerland Ltd, postal address Josefstrasse 218, 8005 Zurich, Switzerland has a license as asset manager of collective assets from the Swiss Financial Market Supervisory Authority FINMA. The RobecoSAM brand is a registered trademark of Robeco Holding B.V. The brand RobecoSAM is used to market services and products which entail Robeco's expertise on Sustainable Investing (SI). The brand RobecoSAM is not to be considered as a separate legal entity.



#### Additional information for investors with residence or seat in Taiwan

The contents of this document have not been reviewed by any regulatory authority in Hong Kong. If you are in any doubt about any of the contents of this document, you should obtain independent professional advice. This document has been distributed by Robeco Hong Kong Limited ("Robeco"). Robeco is regulated by the Securities and Futures Commission in Hong Kong.

### Additional information for investors with residence or seat in Thailand

The Prospectus has not been approved by the Securities and Exchange Commission which takes no responsibility for its contents. No offer to the public to purchase the Shares will be made in Thailand and the Prospectus is intended to be read by the addressee only and must not be passed to, issued to, or shown to the public generally.

### Additional information for investors with residence or seat in the United Arab Emirates

Some Funds referred to in this marketing material have been registered with the UAE Securities and Commodities Authority ("the Authority"). Details of all Registered Funds can be found on the Authority's website. The Authority assumes no liability for the accuracy of the information set out in this material/document, nor for the failure of any persons engaged in the investment Fund in performing their duties and responsibilities.

### Additional information for investors with residence or seat in the United Kingdom

Robeco is deemed authorized and regulated by the Financial Conduct Authority.

### Additional information for investors with residence or seat in Uruguay

The sale of the Fund qualifies as a private placement pursuant to section 2 of Uruguayan law 18,627. The Fund must not be offered or sold to the public in Uruguay, except under circumstances which do not constitute a public offering or distribution under Uruguayan laws and regulations. The Fund is not and will not be registered with the Financial Services Superintendency of the Central Bank of Uruguay. The Fund corresponds to investment funds that are not investment funds regulated by Uruguayan law 16,774 dated 27 September 1996, as amended.

© Q2/2023 Robeco

Please visit the Robeco website for more information